Demographic Report 2017 Brief Version

The United Church of Canada

Demographic Report Objective

- What are the future needs of the church?
- How many ministry personnel are needed?

Sources

2010 Demographics: Report from the Task Group on Demographics from the Permanent Committee for Ministry and Employment, Policies and Procedures. (Please see original report for sources: commons.united-church.ca, GCE November 13-15, 2010, Addendum L)

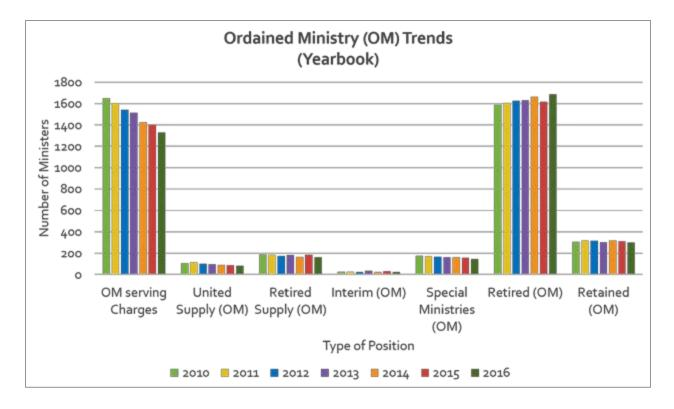
Sept 29, 2017 – Church Records Report: A snapshot report that was taken on that date (Sybase Database System)

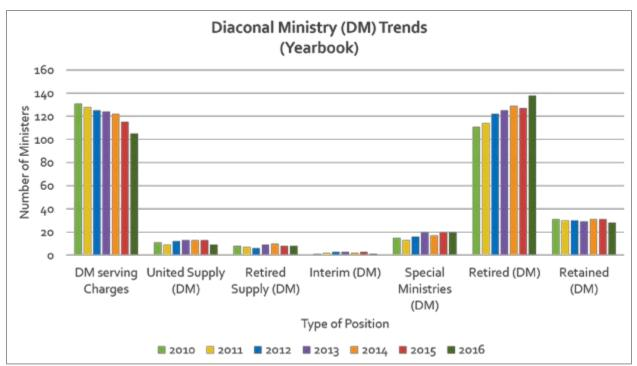
Church Records: Information generated from Church Records (Sybase Database System) on the date indicated

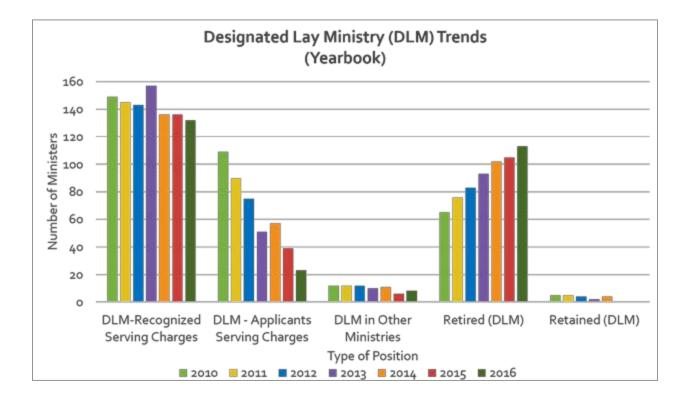
Yearbook: Information taken from the published Yearbooks

		neral Trends Yearbook)	
3878	3827	3719	3516
3709	3473		
	5475	3196	
2351	2286	2223	2894 2128
1996	1845	1731	1735
		340	286
271	274	288	295
2000	2005	2010	2015
 Preaching Places (Congregations) 		Pastoral Charges	
-All Ordained Ministers		All Diaconal Ministers	
 All Designated Lay Ministers 		 Ministry Personnel Serving Pastoral Charges 	

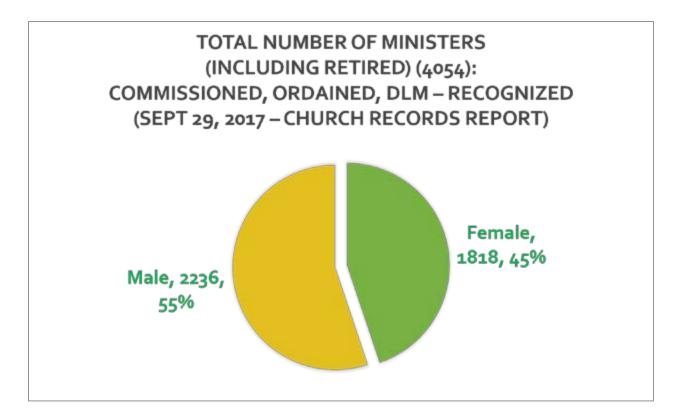
General Trends

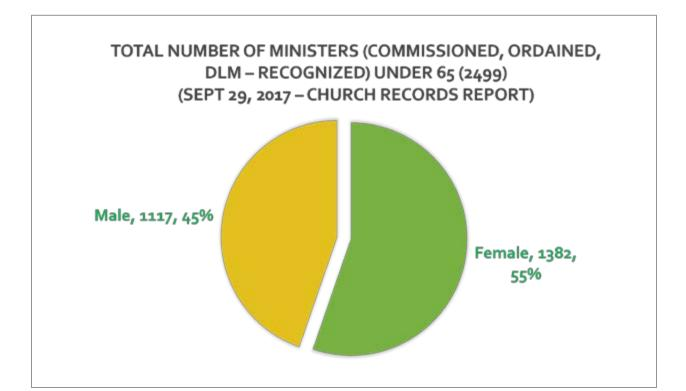


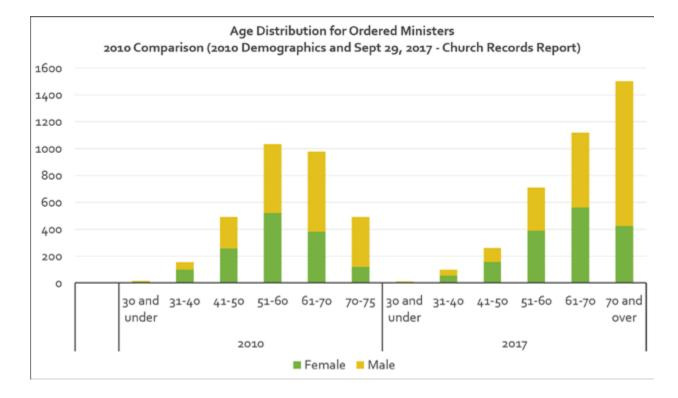




Gender and Age Distribution

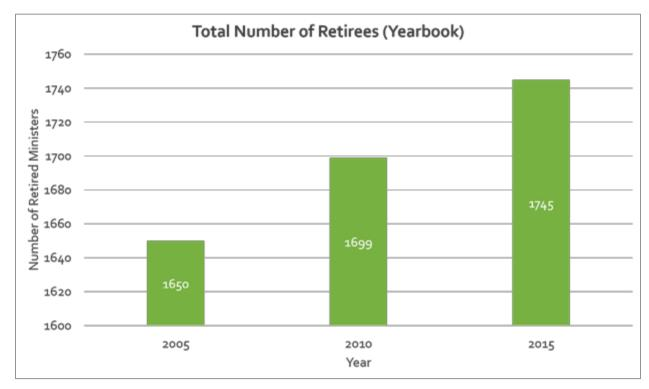






Interesting Ages in 2017 (Sept 29, 2017: Church Records Report)

- Youngest Minister = 23
- Oldest Minister = 110
- Average Age of All Ministers = 59.4
- Average Age (AA) of All Ministers under 65 = 54.8
 - AA of DLMs under 65 = 56.1
 - AA of Diaconal Ministers under 65 = 57
 - AA of Ordained Ministers under 65 = 54.9
 - Average Age of Ordained Ministry Personnel under 65 in 2010 = 52 (2010 Demographic Report)



Retirees

Assignment Trends

